

Wire Connector

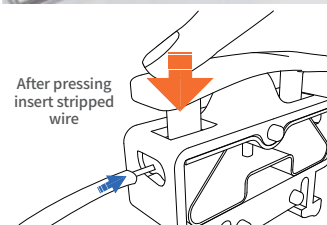

Nomenclature

SG - WC - 01

① ②

① Product name
Wire Connector

② Number of pin
1Pin



Feature

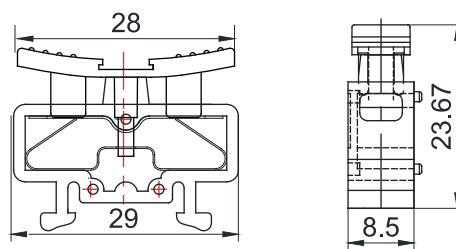
Rail type connector product that is fixed to the channel and used. The main body is made of PC and the PUSH part is made of ABS, giving it excellent heat resistance and strong impact resistance. Side plate can be ordered separately.

Product Specifications

Color: Ivory, Green (Push), Black (Main Body)

Operating temperature: -20°C ~ +70°C

Material: Polycarbonate (main body) / Incombustible ABS (PUSH)



Electrical Specifications

Service wire size : 1.5mm² (20 ~ 16AWG)

Rated input voltage : 250Volts

Description

Can be used after connecting by inserting stripped wire that meets the standard while pressing the push part. Used exclusively for DIN rail mounting, by inserting a name strip into the groove of the product push.

Plastic Connector Box

Nomenclature

SG - WC - 06

① ②

① Product name
Plastic Connector Box

② Number of connector
6, 10, 15, 20



Description

The plastic connector box can save time and cost by allowing you to use a wire connector instead of a terminal box.

Model	Size(mm)	Weight	Model	Size(mm)	Weight
SG - WC - 6P	65 X 90 X 45	135 g	SG - WC - 15P	100 X 200 X 65	423 g
SG - WC - 10P	90 X 100 X 45	183 g	SG - WC - 20P	150 X 160 X 65	479 g